Canada's **Provincial & Territorial** Gambling Revenue 2020/21

BY RHYS STEVENS, JUNE 2022



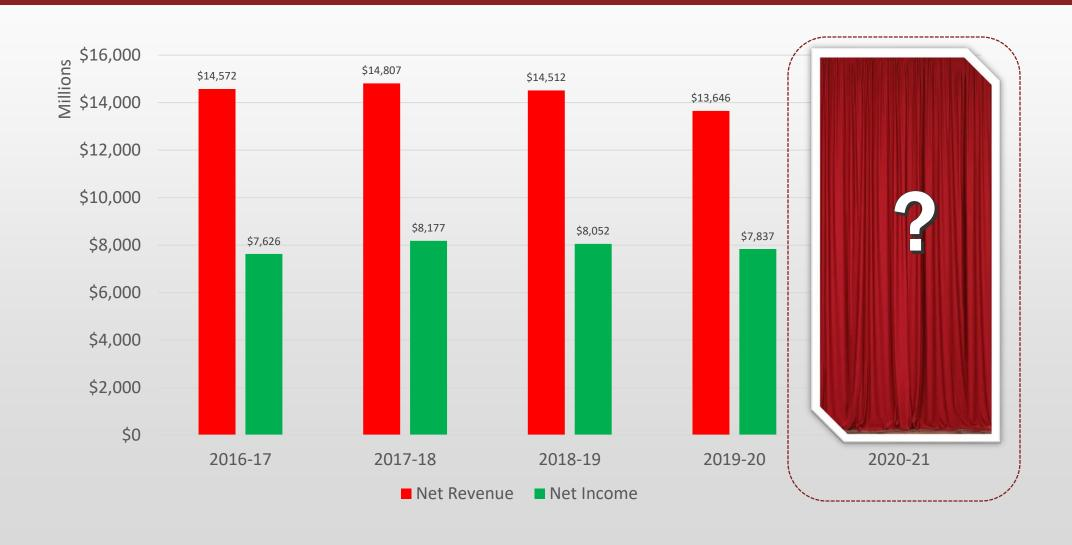
Outline – Canada's Provincial & Territorial Gambling Revenue 2020/21

Gambling Spending	 Net Revenue & Net Income Canada [2016/17 to 2020/21] Net Revenue & Net Income Canada [1990/91 to 2020/21] Net Revenue & Net Income by Province & Territory [2020/21] Net Revenue & Net Income Per Adult [2020/21]
Gambling Spending by Format	 Sources of Net Revenue & Net Income Canada [2016/17 to 2020/21] Lottery by Province & Territory [2020/21] Casino by Province & Territory [2020/21] VLT (Video Lottery Terminals) by Province & Territory [2020/21] Online by Province & Territory [2020/21]
Gambling Net Revenue in B.C., Alberta, Ontario & Quebec	 Net Revenue by Format [2019/20 vs. 2020/21]

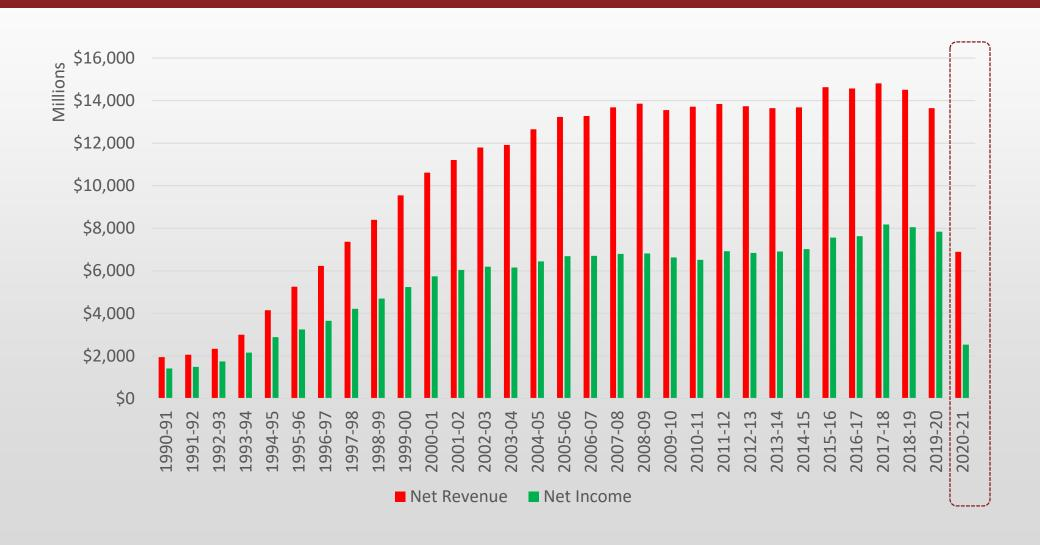


Gambling Spending

Gambling Net Revenue & Net Income Canada [2016/17 to 2020/21]



Gambling Net Revenue & Net Income Canada [1990/91 to 2020/21]



Two-Letter Abbreviations for Canada's Provinces & Territories

Provinces:

British Columbia (BC)

Alberta (AB)

Saskatchewan (SK)

Manitoba (MB)

Ontario (ON)

Quebec (QC)

New Brunswick (NB)

Prince Edward Island (PE)

Nova Scotia (NS)

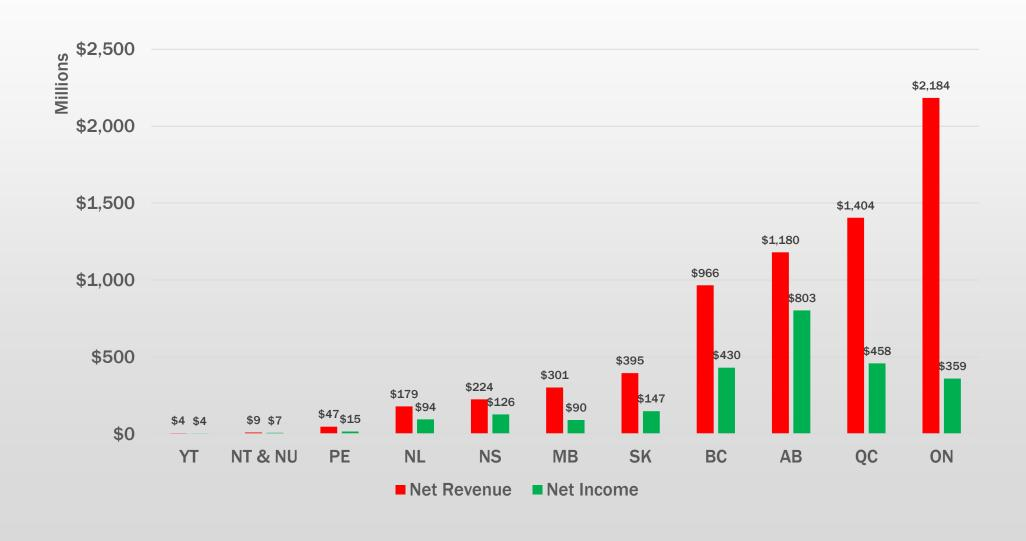
Newfoundland & Labrador (NL)

Territories:

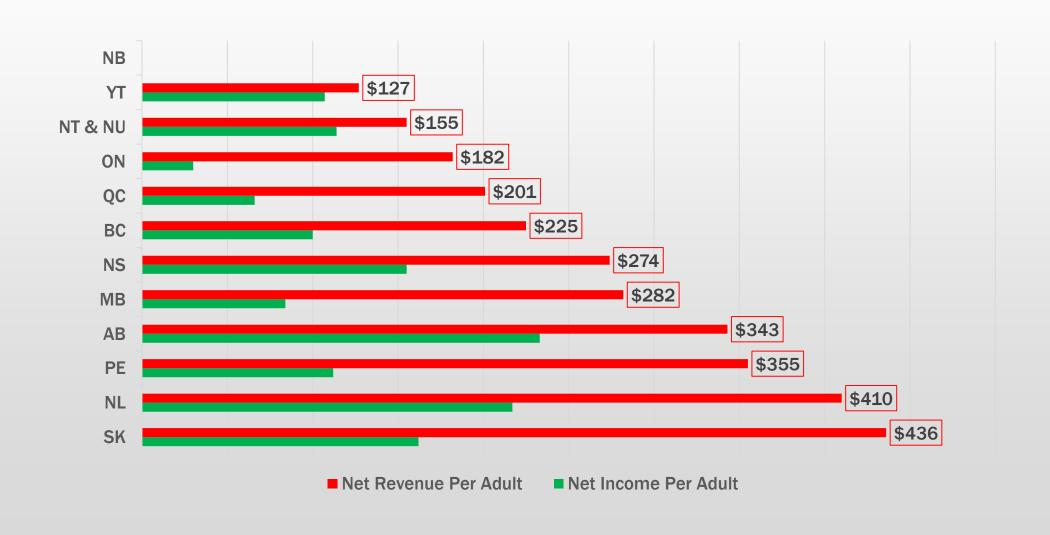
Yukon (YT)
Northwest Territories (NT)
Nunavut (NU)



Gambling Net Revenue & Net Income by Province & Territory [2020/21]



Gambling Net Revenue & Net Income Per Adult [2020/21]





Gambling Spending by Format

Sources of Net Revenue Canada [2016/17 to 2020/21]



Sources of Net Income Canada [2016/17 to 2020/21]



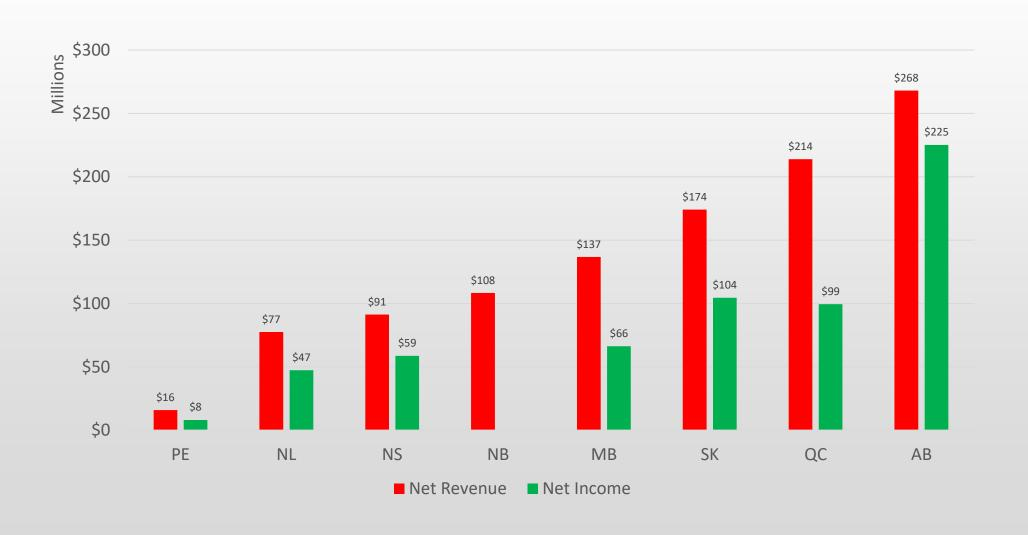
Ticket Lottery by Province & Territory [2020/21]



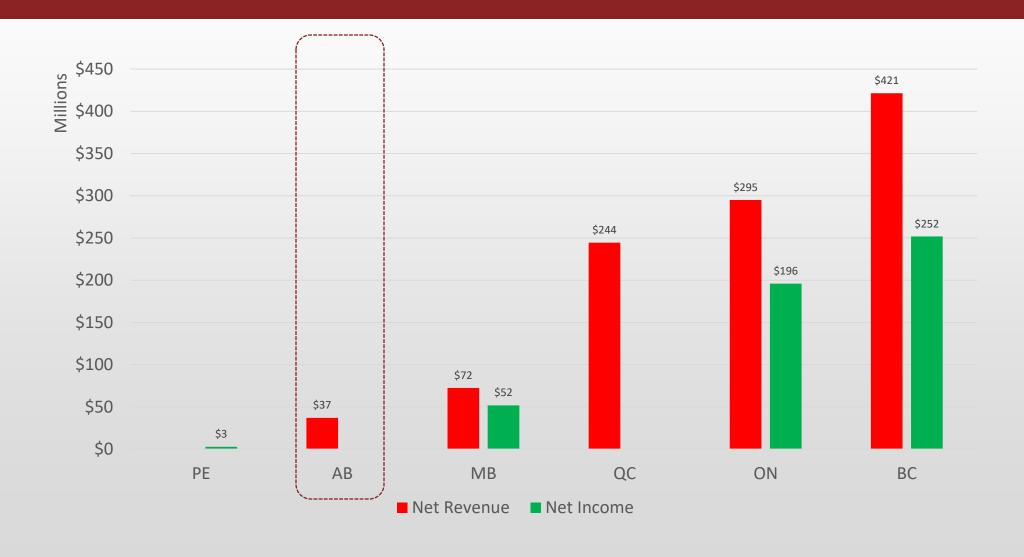
Casino by Province & Territory [2020/21]



VLTs (Video Lottery Terminals) [2020/21]



Online [2020/21]





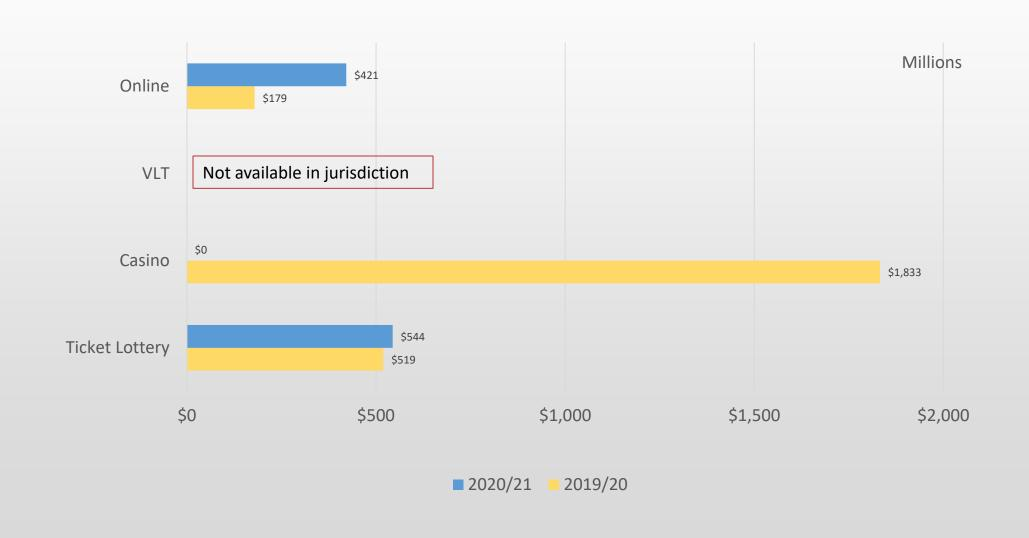




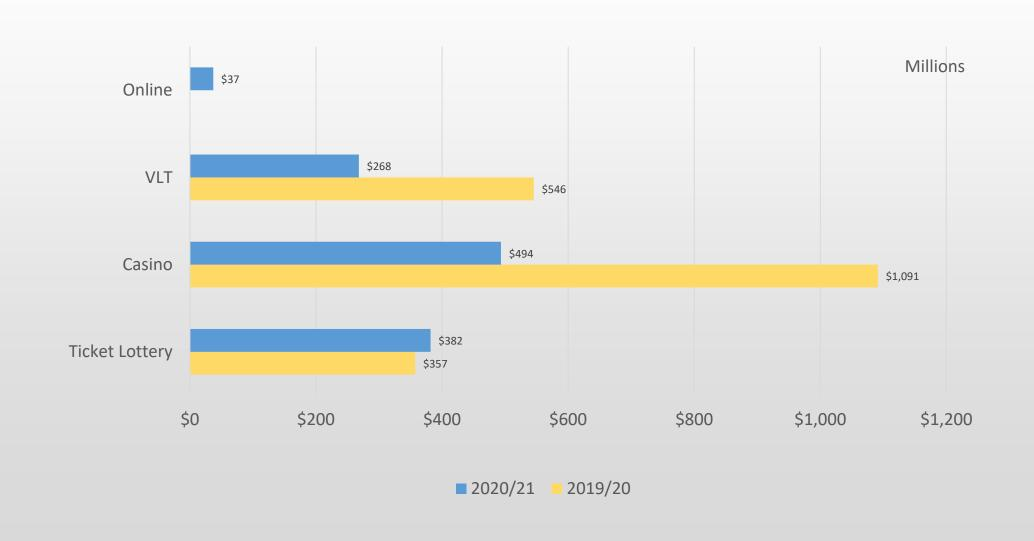


Gambling Net Revenue in BC, AB, ON & QC

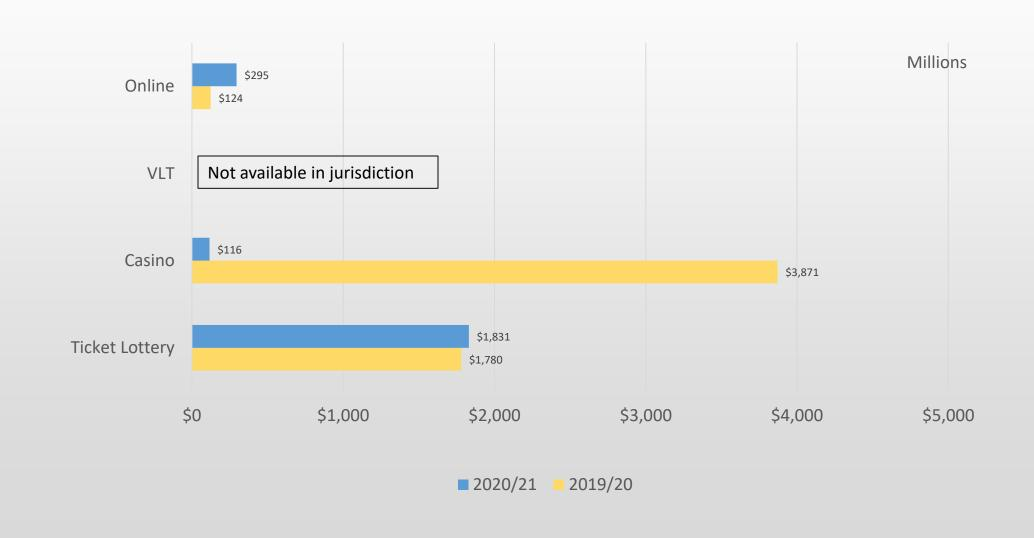
British Columbia Net Revenue [2020/21 & 2019/20]



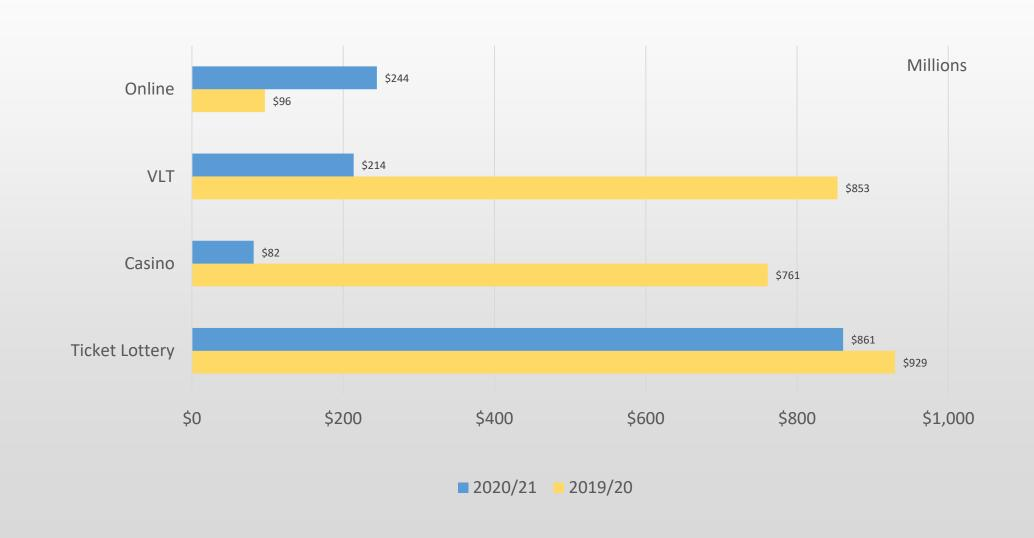
Alberta Net Revenue [2020/21 & 2019/20]



Ontario Net Revenue [2020/21 & 2019/20]



Quebec Net Revenue [2020/21 & 2019/20]



Why Relevant?

The 2020/21 gambling statistics provide:

- Comparable figures for Canadian jurisdictions (difficult to obtain)
- Details about the impact of COVID-19 on gambling spending
- Details about the impact of COVID-19 impact on revenue to government
- Insight into spending trends (e.g., by gambling format, per capita, etc.)

View Statistics Yourself Using Google Data Studio





GAMBLING STATISTICS 1970-2021 [DATABASE]

GAMBLING IN CANADA - STATISTICS 2020-2021



The End

Contact: rhys.stevens@uleth.ca